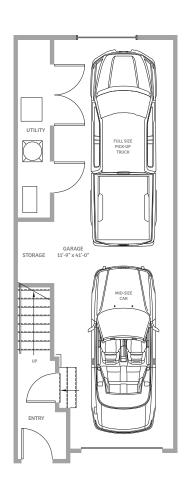
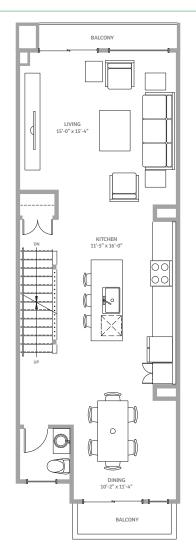
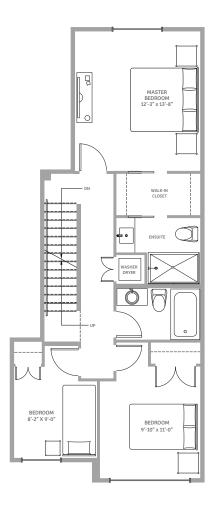


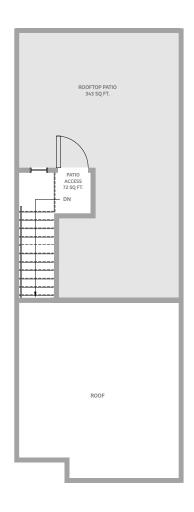
PLAN B1/B2

3 BEDROOM 2.5 BATHROOM TOTAL INTERIOR FINISHED: 1,625 SQ FT ROOFTOP PATIO: 343 SQ FT









LOWER FLOOR 139 SQ FT

MAIN FLOOR 710 SQ FT

UPPER FLOOR 704 SQ FT

PATIO ACCESS | ROOFTOP PATIO 72 SQ FT 343 SQ FT